

2020 PRODUCT CATALOG

BENCHMARK TO SUCCESS

ENGINEERING EXCELLENCE

Intellitronix is one of the fastest growing companies in the automotive industry. It achieves world class quality through continuous research of new products, development of engineering solutions, and rapid transfer from prototype to production delivering first-class products.

The design of microprocessor-controlled LED products paved the way to produce high-quality, energy-saving devices for the automotive aftermarket industry, including analog and LED digital gauges. Intellitronix introduced the industry's first ever 3D gauges to the marketplace.

The same engineering ingenuity introduced products such as the industry's first unbreakable Prometheus Ignition Systems designed for street, track, marine and off-road applications. Intellitronix developed an advanced lighting solution for the Ford Truck F Super Duty 2011-2016 Series for nighttime illumination for off-road driving with its ultra-bright, dual-purpose LED lights (see Page 23).

STRATEGIC PLANNING

A globally recognized leader in the automotive aftermarket, Intellitronix knowledge and technical expertise benefit customers through joint collaborations with distributors both domestic and international, manufacturing representatives, and private label customers. These collaborative efforts facilitate new and improved products. Strategic planning has been a keystone of our success in creating and producing high-tech electronic products to offer to the automotive marketplace.

LIFETIME FACTORY WARRANTY

What our industry-exclusive lifetime warranty means for Intellitronix customers is the knowledge that in the event of a product issue, the customer can return a product and it will be repaired or replaced for free!


























NEW PRODUCTS

Intellitronix understands market trends and the latest cutting-edge technologies providing us the prime opportunity to create strategic solutions for automotive applications. Inspired with this knowledge, engineering designs one-of-a-kind automotive products elevating us to the next development level with new product releases. In addition, our extensive in-house state-of-the-art laboratory with the latest in analytical tools, testing equipment, modeling, and simulation software allows engineers to optimize new product performance.

COMING SOON 2020!

Our focus is to expand our selection of Intellitronix gauges and panels to include additional make, model and year classic cars and trucks to address the automotive aftermarket industry needs utilizing our exclusive electronic gauge designs.

Coming soon are new electronic Direct Fit Replacement Panels equipped with gauges designed specifically for these classic cars!

80-86 Ford F Truck ● 66-67 Chevelle

69-70 Mustang ● 79-86 Mustang

67-68 Camaro/Firebird ● 92-95 Jeep YJ

240Z Datsun • Fuel Pressure Gauge

74-96 Chevy Van ● 73-87 Analog Chevy Truck

Dual Purpose H2 Hummer Lights (DRL & Off-Road)

Wide Band Air/Fuel Ration ● Diesel Tachometer Signal Adapter



FEATURED PRODUCTS

PROMETHEUS IGNITION SYSTEM

SKU 150DM

Intellitronix engineers designed the Prometheus Ignition System for critical marine and off-road applications where the need to safeguard against ignition system failure is crucial. This patent pending system has several built-in features that protect against dangerous weather hazards.

FEATURES

- Built-in self-protection system that monitors output current and internal operating temperatures, which provides protection from bad coils, faulty wiring, and system failures.
- Unlike other ignition systems on the market, the Prometheus goes into system protect-mode and does not self-destruct or damage other systems.

OUTPUT VOLTAGE:

Primary 550V Secondary 55,000V


SPARK ENERGY:

150 mJ up to 12,000 RPM and only 750mA per 1000 RPM









Built on high-tech microprocessor-controlled technology, the Intellitronix high performance Multi Spark Capacitive Discharge (CD) Ignition System is employed in street, track and off-road applications, where vehicle uptime is imperative. Designed for top-tier automotive performance, the Multi Spark CD Ignition is truly in a class all its own.

The Multi Spark CD Ignition, like the Prometheus Ignition System, offer protection against system ignition failures and promote compatibility features.

FEATURES

- Great for racing applications that do not use an alternator.
- User-adjustable Rev Limiter that works with 4-, 6- or 8-cylinder engines.
- Works with points, OEM, aftermarket electronic or magnetic crank systems.
- Uses less power than competitor ignition systems, while providing superior performance!
- Works with any negative ground and 12V electrical system with a distributor.
- Comes with a Tachometer Output wire that can also trigger a shift light or any add-on RPM activated devices.







ANALOG UNIVERSAL PANELS

ANALOG 6-GAUGE 3D UNIVERSAL

This unique brand of Analog Universal Panels is equipped with Speedometer, Tachometer for 8-6-4-cylinder engines, Fuel Level, Voltmeter, Oil Pressure, and Water Temperature gauges plus a Digital Clock, turn signal indicators, high beam indicator, and features automatic nighttime dimming. All required sending units included.









ANALOG UNIVERSAL PANELS

ANALOG UNIVERSAL 6-GAUGE

An impressive 6-gauge panel with our signature black polycarbonate subsurface with brush stroke finish makes it an unforgettable show stopping dash.



SKU AP20002

Chrome Bezel

6-GAUGE NEEDLE CHANGING COLORS

Experience the illuminating effect of the color changing needles in the Analog Universal 6-Gauge Panel showcased in a black faceplate. The color changes gradually from green to yellow, orange, and finally red with the increase in the readings displayed on the gauges.



To order your favorite gauge color, use SKU plus R, B, G, or W for color.







ANALOG DIRECT FIT PANELS

FORD

Feel the muscle driving your classic Mustang with this Direct Fit Analog Panel designed with Speedometer, Fuel Level, Voltmeter, Oil Pressure, and Water Temperature gauges. The complete set of gauges comes with clear acrylic, hardware and all required sending units.

1965-1966 FORD MUSTANG

SKU AP7001 Chrome Bezel

60 100 40 180 MPH 100 MPH 100

CHEVROLET

These exclusive panels are outfitted with Speedometer, Tachometer for 8-6-4-cylinder engines, Fuel Level, Voltmeter, Oil Pressure, Water Temperature Gauges, turn signal indicators, high beam indicator, and features automatic nighttime dimming. All required sending units are included.

1963-1967 CORVETTE



SKU AP2000

1984-1989 CORVETTE



SKU AP2003

Analog Direct Fit Panels work with any mechanical or electronic transmissions, or a GPS speedometer sender can be purchased separately.

1963-1967 CORVETTE



SKU 3D2000

1984-1989 CORVETTE




SKU 3D2003

Only available analog direct fit in the marketplace







ANALOG DIRECT FIT PANELS

CHEVROLET TRUCK

Ride in style in your Chevy Truck with tailored Analog Direct Fit Replacement Panels in Analog and 3D LED color displays that look like a work of art. The signature black polycarbonate subsurface with brush stroke finish surrounds a Speedometer, Tachometer, Fuel Level, Voltmeter, Oil Pressure, Water Temperature Gauges and turn signal indicators, high beam indicator and feature automatic nighttime dimming. All required sending units are included.

1955-1959 CHEVY TRUCK





1960-1963 CHEVY TRUCK

1964-1966 CHEVY TRUCK



SKU AP6001

1967-1972 CHEVY TRUCK



SKU AP6002

1955-1959 CHEVY TRUCK



SKU AP6003

1960-1963 CHEVY TRUCK



1964-1966 CHEVY TRUCK



1967-1972 CHEVY TRUCK



SKU 3D6003

Analog Direct Fit Analog and 3D LED Panels work with any mechanical or electronic transmissions, or a GPS speedometer sender can be purchased separately.

LED BARGRAPH DIRECT FIT

Light up your dash with these LED Bargraph Analog Gauges featuring Speedometer, Tachometer, Voltmeter, Fuel Level, Water Temperature, and Oil Pressure gauges with black or chrome plated bezel. All sending units are included along with hardware.



SKU B9999
















FUEL PRESSURE

SKU AFP01White Faceplate & Chrome Plated Bezel 1 1/2"

0-15 PSI Liquid Filled

LED BARGRAPH PANELS

1963-1967 CORVETTE



1967-1972 CHEVROLET TRUCK



SKU BG6003

5.5-GAUGE LED BARGRAPH UNIVERSAL



1973-1987 CHEVROLET TRUCK



6-GAUGE LED BARGRAPH UNIVERSAL



SKU BG10002 Black Bezel



SKU BG10002C Chrome Bezel ■■□

CREATE-A-DASH UNIVERSAL BARGRAPH KIT

The LED Digital Universal Bargraph CREATE-A-DASH kit features Intellitronix signature bargraph gauges with Speedometer, Tachometer, Oil, Voltmeter, Temperature and Fuel Level, ABS plastic back panel, sheet of tinted plexiglass, mounting hardware and sending units! Just cut, mount and arrange gauges to match the factory layout for your vehicle and stock bezel.



SKU BG10003

To order your favorite gauge color, use SKU plus R, B, G, or W for color.

CHEVROLET TRUCKS

1955-1959 CHEVY TRUCK



1964-1966 CHEVY TRUCK



SKU DP6002 ■■■□

1973-1987 CHEVY TRUCK



SKU DP6004 ■ ■ □

1992-1994 CHEVY TRUCK



1960-1963 CHEVY TRUCK



SKU DP6001

1967-1972 CHEVY TRUCK



SKU DP6003 ■ ■ □

1988-1991 CHEVY TRUCK



1995-1999 CHEVY TRUCK



SKU DP6007 ■ ■ □

Direct Fit LED Digital Panels replace the OEM gauges with new Intellitronix Speedometer, Fuel Level, Voltmeter, Oil Pressure, and Water Temperature gauges. The complete set of gauges comes with clear acrylic, hardware and all required sending units. These gauges work with any mechanical or electronic transmissions, or a GPS speedometer sender can be purchased separately.

FORD TRUCKS

1961-1966 FORD TRUCK





COMNG 2020

CLASSIC CARS

1965-1966 FORD MUSTANG



1967-1968 FORD MUSTANG



SKU DP7002

1967-1972 FORD TRUCK



SKU DP1009

1973-1979 FORD TRUCK



SKU DP1010

1994-2004 FORD MUSTANG



SKU DP7009





1955-56 BEL AIR



1968 IMPALA and CAPRICE



1957 BEL AIR

1977-1990 IMPALA and CAPRICE



1982-1990 CAMARO



1968 CHEVELLE



SKU DP5001



SKU DP1211

1991-1992 CAMARO



SKU DP4005

1969 CHEVELLE



SKU DP5002 ■ ■ □

1962-1965 NOVA



SKU DP8001 ■ ■ □

1963-1967 CORVETTE



SKU DP2000

1978-1982 CORVETTE



1984-1987 BUICK REGAL



SKU DP1503

1978-1988 MONTE CARLO & EL CAMINO



1968-1977 CORVETTE



SKU DP2001 ■ ■ □

1984-1989 CORVETTE



1981-88 OLDSMOBILE CUTLASS



SKU DP1407

1970-1981 PONTIAC FIREBIRD



SKU DP300

1955-1986 JEEP CJ




1990-1998 MAZDA MIATA



SKU DP3001





1982-1990 PONTIAC FIREBIRD



1997-2006 JEEP TJ







LED DIGITAL UNIVERSAL

5-GAUGE UNIVERSAL PANEL



SKU DP10001

6-GAUGE UNIVERSAL PANEL



SKU DP10002

6-GAUGE BARGRAPH SWEEP PANEL



123 00 OIL VOLTS **SKU DP10004**

CREATE-A-DASH UNIVERSAL KIT

Intellitronix LED Digital Universal CREATE-A-DASH kit comes with Speedometer, Tachometer, Oil, Voltmeter, Temperature and Fuel Level gauges, a large backing board, sheet of smoke plexiglass, mounting hardware and sending units. Just cut, mount and arrange gauges to match the factory layout for your vehicle and stock bezel.



MULTIPLE GAUGE SET



4900 00

SKU MS9999 ■■□□ Chrome Bezel

3 3/8" Speedometer/Tachometer Combination

2 1/16" Volt, Fuel, Oil Pressure*, Water Temp* includes sending units*

LED DIGITAL / BARGRAPH



MEMORY SPEEDOMETER

SKU M9222

Black Bezel

SKU MS9222

Chrome Bezel

3 3/8"

Programmable with high speed recalt



MEMORY SPEED/ TACH COMBO

SKU M9250

Black Bezel

SKU MS9250

Chrome Bezel

3 3/8"

Programmable



PROGRAMMABLE TACH

SKU M9003

Black Bezel

SKU MS9003

Chrome Bezel

3 3/8" 9999 RPM, 1-2-4-6-8-10-12 cylinder engine



MEMORY TACH

SKU M9001

Black Bezel

SKU MS9001

Chrome Bezel

3 3/8"

Peak RPM recall, 9900 RPM, 4-6-8-cylinder engine



TACHOMETER

SKU M9002

Black Bezel

SKU MS9002

Chrome Bezel

2 1/16"



WATER TEMP

SKU M9113

Black Bezel

SKU MS9113

Chrome Bezel

2 1/16"

Displays 50 to 350 °F with sending unit



OIL PRESSURE

SKU M9114

Black Bezel

SKU MS9114

Chrome Bezel

2 1/16" Displays 0 to 99 psi with sending unit



FUEL GAUGE

SKU M9016

Black Bezel

SKU MS9016

Chrome Bezel

2 1/16" 0 to 99 % Fuel Level Programmable, GM, Ford, Chrysler, VDO, Universal

LED DIGITAL / BARGRAPH



VOLTMETER

SKU M9015

Black Bezel

SKU MS9015

Chrome Bezel

2 1/16"

7 to 25.5 Volts range



OIL TEMPERATURE

SKU M9108

Black Bezel

SKU MS9108

Chrome Bezel

2 1/16"

Displays 50 to 350 °F with sending unit



BOOST

SKU M9011

Black Bezel

SKU MS9011

Chrome Bezel

2 1/16"

Sending unit included



CLOCK

SKU M8009

Black Bezel

SKU MS8009

Chrome Bezel

2 1/16"

Programmable with 2 push buttons



TRANSMISSION TEMP

SKU M9107

Black Bezel

SKU MS9107

Chrome Bezel

2 1/16"

Displays 50 to 350 °F with sending unit



OUTSIDE AIR TEMP

SKU M9123

Black Bezel

SKU MS9123

Chrome Bezel

2 1/16"

Displays 0 to 250 °F with sending unit



BARGRAPH AIR & FUEL RATIO

SKU M7008

Black Bezel

SKU MS7008

Chrome Bezel

2 1/16"

Lean and Rich, Electrical



GEAR SHIFT INDICATOR

SKU GI001

To order your favorite gauge color, use SKU plus R, B, G, or W for color.

RACING PRODUCTS

Intellitronix is a race enthusiast at heart with decades of experience in designing high performance products to match the speed changing trends in power racing sports. Our talented team of engineers utilized the highest quality electronics devices to challenge anyone in the fields of automotive and marine sports.

RPM ACTIVATED SWITCH



SKU N3012 Adjustable 2000 to 9800 RPM

DIGITAL RPM ACTIVATED SWITCH



SKU N3209 Adjustable 2000 to 9800 RPM

DIGITAL RPM ACTIVATED WINDOW SWITCH VARIABLE SPEED FAN CONTROLLER



SKU N3210Adjustable 2000 to 9800 RPM



SKU N4001Adjustable and includes
Temperature sending unit

TACHOMETER RECALL KIT



SKU N4026Available for 4-6-8-Cylinder Engine

SKU 150DM SKU 150DML

Intellitronix Co-Pilot Alarm Gauges offer protection to the driver and vehicle. The exhaust gas temperature gauge (EGT) monitors the exhaust gas temperature of an internal combustion engine in conjunction with a thermocouple-type pyrometer. By monitoring EGT, the driver or pilot can get an idea of the vehicle's air-fuel ratio level. Each individual gauge comes with a black or chrome trim bezel to match your panel and alarms with activation switches.



EGT EXHAUST GAS TEMP

SKU C9017

Black Bezel

SKU CS9017

Chrome Bezel

2 5/8" Programmable alarm, activation switch, thermocouple



CO-PILOT VOLTMETER

SKU C9015

Black Bezel

SKU CS9015

Chrome Bezel

2 5/8"

Programmable alarm, activation switch, thermocouple

SENDING UNITS

WATER, OIL, & TRANS TEMP GAUGE



SKU S8013

SPEEDOMETER FORD TRANSMISSIONS



SKU S9024

GPS SPEEDOMETER



SKU S9021

SKU

PRESSURE SENDING UNIT



S8434 Adjustable 2000 to 9800 RPM

SKU

S9013

GM/MOPAR/VW SPEEDOMETER



GM LS ENGINE SWAP KIT



CHROME BEZELS



SKU BZ10002

6-GAUGE PANEL BEZEL KIT



6-GAUGE CHROME PLATED BEZEL



5-GAUGE PANEL BEZEL KIT




LIGHTING / ACCESSORIES / SAFETY

LIGHTING

UNIVERSAL AUTO HEADLIGHT SWITCH

HIGH BEAM HEADLIGHT RELAY CONVERSION KIT





ACCESSORIES

10 CIRCUIT UNIVERSAL GAUGE WIRE HARNESS



SKU FP30302

CORVETTE TACHOMETER REBUILD PCB





SKU TB2101 78-79 CORVETTE


SKU TB2102 80-82 CORVETTE

SKU

FB6003

SKU TB2100 75-77 CORVETTE

1977-1982 CORVETTE



SKU FB2002-1

Highway Guardian is an electronic GPS-based vehicle speed limiter that works for nearly any automobile manufactured after 1990. If your automobile has fuel injection, then this product will likely work. The vehicle provides peace of mind for parents of young drivers by limiting their speed to 73 MPH or less. It limits a vehicle's top speed by controlling the fuel injection system.

1967-1972 CHEVY TRUCK



SAFETYHIGHWAY GUARDIAN SPEED LIMITER



SKU HG101

2011-16 FORD F SUPER DUTY "SNIPER LIGHTS"

Ever wish you had super bright headlights to cut through the darkness when driving off-road at night?

Intellitronix engineers have designed a most ingenious dual-purpose solution incorporating "ultra-bright" direct replacement lights that fit easily into the front headlight locations of the Ford F Super Duty 2011-2016 Truck series. CREE XHP70.2 light bulbs produce 4000 Lumens each to brighten the way.

Two Amber Rebel LEDs replace the factory installed amber light bulb with an additional CREE XHP70.2 bulb wired to the Ford truck's high beams. When switched on they output an extra 8000 Lumens of bright white light.



So why are they called "Sniper Lights"? Because these ultra-bright lights fit perfectly into the factory turn signal location, where they cannot be seen, and illuminate your way when activated with a switch. Easy to install and require no additional outside mountings.



